Fundamentals:

Chicago Board of Trade wheat futures hit highs not seen since January for a second day, as anxiety over dry weather conditions persisted for top exporter Russia.

Corn futures turned higher, following wheat, while soybeans eased as investors watched planting progress in the United States and harvest prospects in South America.

Soybean futures also were weighed down by weakness in the soyoil market, and ongoing pressure for cheaper priced Brazilian beans hitting the global market, said Don Roose, president of U.S. Commodities.

The most-active wheat contract on the Chicago Board of Trade (CBOT) was 6-1/4 cents up at \$6.19-1/4 a bushel by 11:11 CDT (16:11 GMT), after previously hitting its highest since Jan. 2 at \$6.23-1/2.

Dry weather in some Russian and U.S. wheat producing regions kept attention focused on spring weather risks to northern hemisphere crops, encouraging investors to cover some of their large short positions in wheat.

Forecasts showed limited rain relief in southern Russia until at least early May, though parts of the U.S. Plains could get moisture this week.

"I think that there's just several little pockets that we could see trim production from an overall standpoint," said Angie Setzer, partner at Consus Ag Consulting.

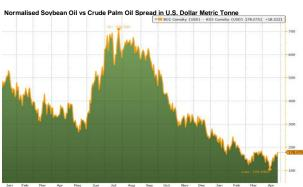
Elsewhere, India is struggling to replenish its wheat stocks, which could raise the prospect of it importing supplies, which also supported prices this week.

CBOT corn inched up a cent to 4.50-1/4 a bushel and soybeans dipped 11 cents to 11.70-1/2 a bushel.

For corn and soybeans, rain and colder temperatures in the Midwest could hinder planting progress later this week.

A seasonal slump in ethanol production added some pressure to com futures, but analysts said traders expect plants to have revolving closures for maintenance as farmers head to the fields.

Grain markets will get an update on overseas demand from weekly U.S. export sales later on Thursday. (Source: Reuters)



Contract		Close	Chg	High	Low
Soybeans	JUL 24	1,179.75	-2.25	1,183.50	1,166.75
Soybean Oil	JUL 24	45.430	0.210	45.500	44.630
Soybean Meal	JUL 24	347.60	-1.80	349.80	344.10
Corn	JUL 24	452.00	3.50	453.25	446.50
Wheat	JUL 24	620.50	7.50	623.50	612.00
US Dollar Inde	X	105.543	-0.314	105.997	105.508

Argentina & Brazil	Weekly Export	t Statistic	(metric ton)
--------------------	---------------	-------------	--------------

Date	A. Corn	B.Corn	A.Soybean	B.Soybean	A.vvneat	B.vvneat
22/04/2024	577,500	70,000	332,400	1,498,005	#N/A N/A	23,000
15/04/2024	590,700	15,000	34,000	1,378,375	0	58,000
08/04/2024	372,300	246,000	75,000	1,606,505	0	69,750
01/04/2024	639,500	239,000	290,000	1,605,850	0	50,000
25/03/2024	418,700	74,000	178,000	1,301,475	0	35,000
18/03/2024	369,000	349,000	66,000	1,726,000	0	28,000
11/03/2024	671,800	139,000	54,000	316,985	0	331,950
04/03/2024	363,000	119,000	87,000	1,677,730	0	86,000
26/02/2024	117,000	45,000	68,000	513,000	0	31,000
19/02/2024	405,000	249,000	34,000	102,000	0	80,000

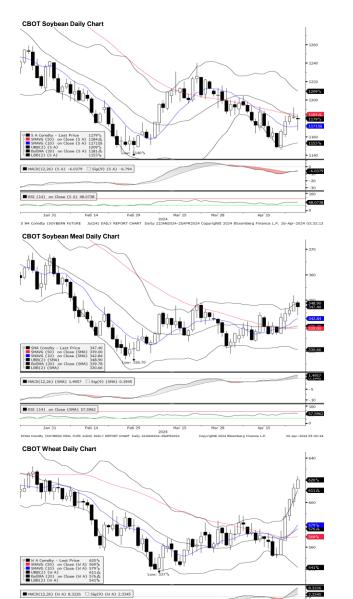
US Weekly Export Statistic Data by USDA (,000 metric tons)

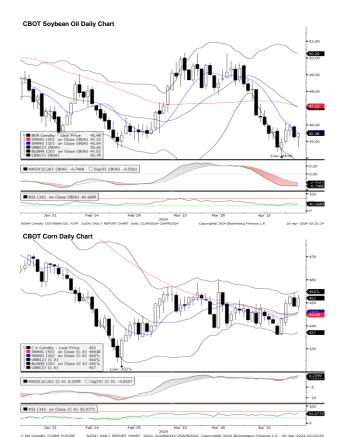
Date	Corn	Soybean	Soy Oil	Soy Meal	Wheat
18/04/2024	1562.3	331	16.2	342.9	453.8
11/04/2024	566.2	749	0.1	130.8	128.5
04/04/2024	335	305.3	4.3	241.4	355.1
28/03/2024	959.4	136.7	3.1	234.8	278.1
21/03/2024	1332.9	383.9	6	128.5	552.4
14/03/2024	1185.8	494.3	1.9	285.8	176.3
07/03/2024	1283.4	401.3	18.1	305.7	165.1
29/02/2024	1109.6	679.6	29.2	222.4	335.1
22/02/2024	1247.3	17	3	462.6	322.1
15/02/2024	998.1	55.9	-5.3	202.5	280.1
08/02/2024	1309.2	308	0	203.8	397.3
01/02/2024	1219.3	350	1.3	284.8	386.5

Historical Volatility	10 Days	30 Days	60 Days	90 Days
Soybean Futures	15.75	14.25	14.06	13.94
Soybean Oil Futures	18.84	23.20	21.39	20.26
Soybean Meal Futures	16.05	16.67	16.87	17.27
Corn Futures	16.31	18.25	16.94	15.88
Wheat Futures	30.00	25.06	25.75	25.31









Soybean			Soybean Oil			
1st Resistance:	1197.45 2nd Resistance:	1215.14	1st Resistance:		46.11 2nd Resistance:	46.79
1st Support:	1162.05 2nd Support:	1144.36	1st Support:		44.75 2nd Support:	44.07
MACD:	-6.033		MACD:	-0.747		
MACD DIFF:	0.754		MACD DIFF:	-0.191		
RSI:	48.077		RSI:	40.162		
Soybean Meal			Com			
1st Resistance:	352.81 2nd Resistance:	358.03	1st Resistance:		458.78 2nd Resistance:	465.56
1st Support:	342.39 2nd Suport:	337.17	1st Support:		445.22 2nd Support:	438.44
MACD:	1.499		MACD:	0.229		
MACD DIFF:	1.300		MACD DIFF:	1.046		
RSI:	57.606		RSI:	55.075		
Wheat						
1st Resistance:	629.81 2nd Resistance:	639.12				
1st Support:	611.19 2nd Resistance:	601.89				
MACD:	8.322					
MACD DIFF:	5.989					
RSI:	69.987					

Kenanga Futures Sdn Bhd (353603-X)

Feb 14

Kenanga Futures Schi Bhid (353603-X)
Dealing Desk: (603) 2172 3295 Email: futures@kenanga.com.my
Disclaimer: This document has been prepared for general circulation based on information obtained from sources believed to be reliable but we do not make any representations as to its accuracy or completeness.

Any recommendation contained in this document does not have regard to the specific investment objectives, financial background and the particular needs of any person who may read this document.

This document is for the information of addressees only and is not to be taken in substitution for the exercise of judgement and assessment by addressees in relation to any investment ediction.

Kenanga Futures Sch Bhd accepts no liability whatsoever for any direct or consequential loss arising from any use of this document or any solicitations of an offer to buy or sell any securities/underlying securities.

Kenanga Futures Sch Bhd and its associates, their directors, and/or employees may have positions in, and may effect transactions in securities/underlying securities mentioned herein from time to time in the open market or otherwise, and may receive brokerage fees or act as principal or agent in dealings with respect to these companies."